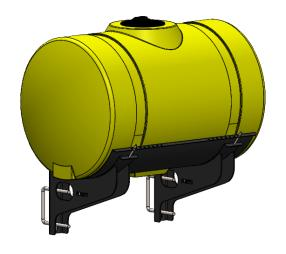
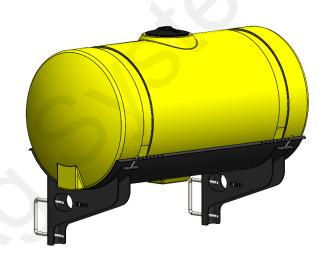


396-5617Y1 Tank Kits for John Deere Applications


Kit Number: 530-01-025150 Kit Number: 530-01-025200





Revised: 7/8/2022

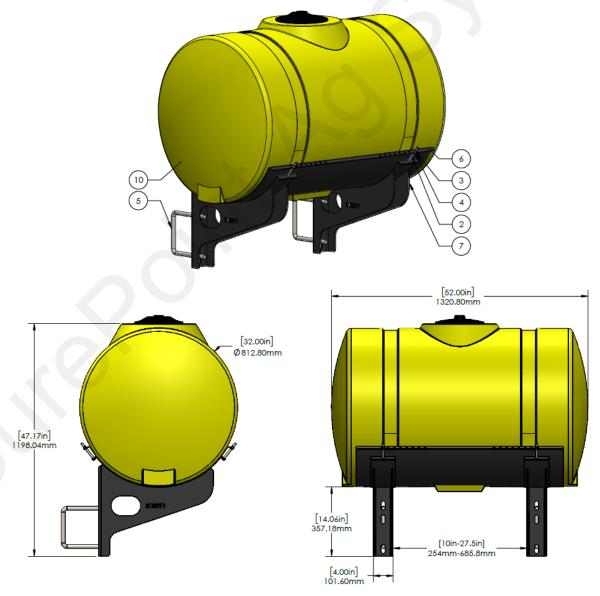
Kit Number: 530-01-025300





Parts List and Install Dimensions 530-01-025150

ITEM NO.	PART NUMBER	DESCRIPTION	QTY.
1	280-075-AG200	3/4" AG200 Bulk	20
2	300-060400-5	3/8" x 4" Hex Head Bolt - G5	8
3	321-06	3/8" Nylock Nut	8
4	330-06	3/8" Flat Washer	8
5	380-1060	3/4" U-Bolt Kit - fits 7" x 7" tube (7" opening) includes Flat & Lock	4
		Washers, Nuts	
6	420-3003Y1-BK	150 Gallon Round - 32"Ø - Tank Support Sheet	2
7	420-3032Y1-BK	Offset Bar Mount Saddle for 32"Ø Tank	4
8	521-00-100290	Tank Overflow Assembly Bag for Two Tanks (Wing Tanks)	1
9	525-2055	2" Tank Strap Kit for Tanks under 300 Gallon	4
10	727-02-HZ0150-32-Y	Horizontal Tank - 150 Gal - Yellow - 32" x 52"	2



396-5617Y1 - Tank Kits for John Deere Applications Instructions

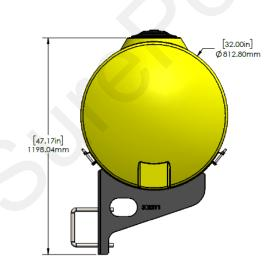
Page 2 © 2022 SurePoint Ag Systems, Inc.

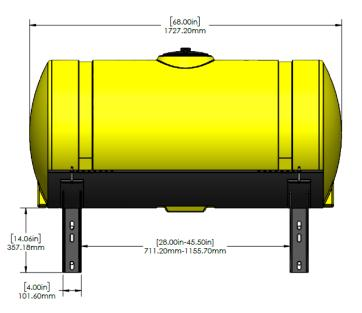


Parts List and Install Dimensions 530-01-025200

ITEM NO.	PART NUMBER	DESCRIPTION	QTY.
1	280-075-AG200	3/4" AG200 Bulk	20
2	300-060400-5	3/8" x 4" Hex Head Bolt - G5	8
3	321-06	3/8" Nylock Nut	8
4	330-06	3/8" Flat Washer	8
5	380-1060	3/4" U-Bolt Kit - fits 7" x 7" tube (7" opening) includes Flat & Lock	4
		Washers, Nuts	
6	420-3002Y1-BK	200 Gallon Round Tank Support Sheet	2
7	420-3032Y1-BK	Offset Bar Mount Saddle for 32"Ø Tank	4
8	521-00-100290	Tank Overflow Assembly Bag for Two Tanks (Wing Tanks)	1
9	525-2055	2" Strap Kit for Tanks under 300 Gallons	4
10	727-02-HZ0200-32-Y	Horizontal Tank - 200 Gal - Yellow - 32" x 68"	2







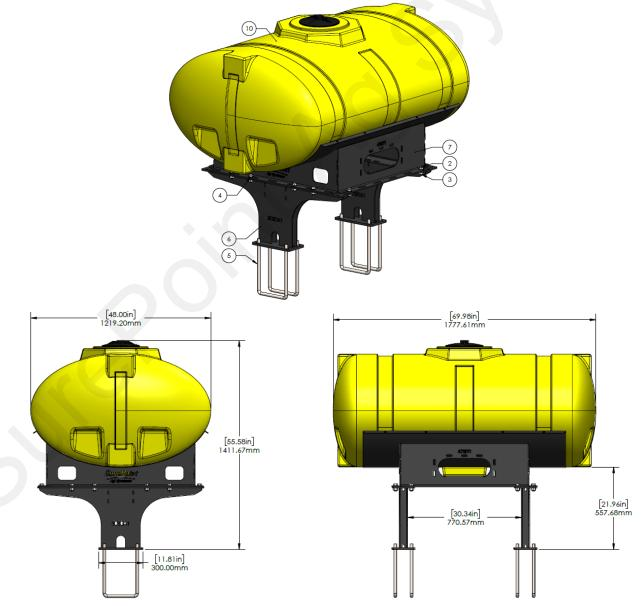
396-5617Y1 - Tank Kits for John Deere Applications Instructions

Page 3 © 2022 SurePoint Ag Systems, Inc.



Parts List and Install Dimensions 530-01-025300

ITEM NO.	PART NUMBER	DESCRIPTION	QTY.
1	280-075-AG200	3/4" AG200 Bulk	10
2	300-100108-5	5/8" x 1-1/2" Hex Head Bolt - G5	12
3	323-10	5/8" Flange Nut	12
4	330-10	5/8" Flat Washer	12
5	13XU-1Uhh	3/4" U-Bolt Kit - fits 8" x 12" tube - (8" opening) - includes Flat & Lock	4
		washers, Nuts	
6	421-2020A1-BK	Planter Hitch Mount for Tank Cradle (400 or 500 gallon)	2
7	421-4712Y1-BK	300 Gallon Elliptical Cradle	1
8	521-00-100280	Tank Overflow Assembly Bag for 150-300 Gallon Tanks	1
9	525-2055	2" Strap Kit for Tanks under 300 Gallon	2
10	727-01-HE0300-48-Y	300 Gallon Elliptical Tank - Yellow	1



396-5617Y1 - Tank Kits for John Deere Applications Instructions

Page 4 © 2022 SurePoint Ag Systems, Inc.



Step by Step Instructions

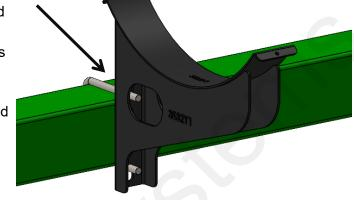
Step 1

Offset Bar Mounted Tanks

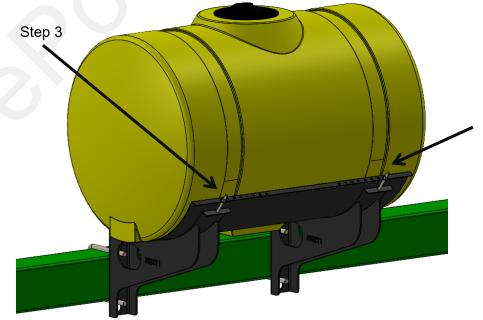
- 1. Loosely mount 420-3032Y1 to bar using the provided u-bolt kits. *Repeat for second saddle.*
- 2. Secure support sheet (150 / 200 Gal) to both saddles using four (4) 3/8" x 4" hex head bolts, washer, and nuts.
- 3. Install and secure tank (150 / 200 Gal) using provided tank straps. *Repeat steps 1-3 for second tank.*
- Tighten all bolts after checking for clearance and obstructions.

Tighten tank straps once again after filling tank.

Suggested Kit: 520-00-102100







396-5617Y1 - Tank Kits for John Deere Applications Instructions

Page 5 © 2022 SurePoint Ag Systems, Inc.

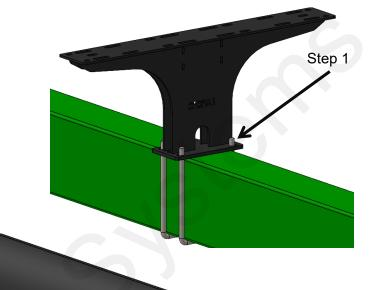


Step by Step Instructions

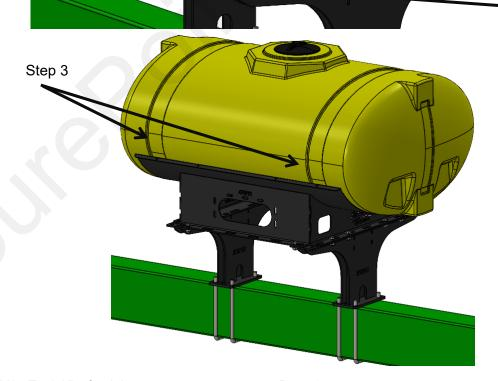
Hitch Mounted Tanks - 530-01-025300

- 1. Loosely mount 421-2020A1 to hitch using the provided u-bolt kits. *Repeat for second pedestal.*
- 2. Loosely mount 421-4712Y1 to both pedestals using twelve (12) 5/8" x 1-1/2" hex head bolts, washers, and flange nuts.
- 3. Install and secure tank using provided tank straps.
- Tighten all bolts down after checking for clearance and obstructions.

Tighten tank straps once again after filling tank.



Step 2



Page 6 © 2022 SurePoint Ag Systems, Inc.