


## 396-3194Y1 Zip Valve Bracket Mounting Instructions

Kit Number: 515-02-300150

Kit Description: Zip Valve Bracket w/ Hardware



Revised: 5/26/2022

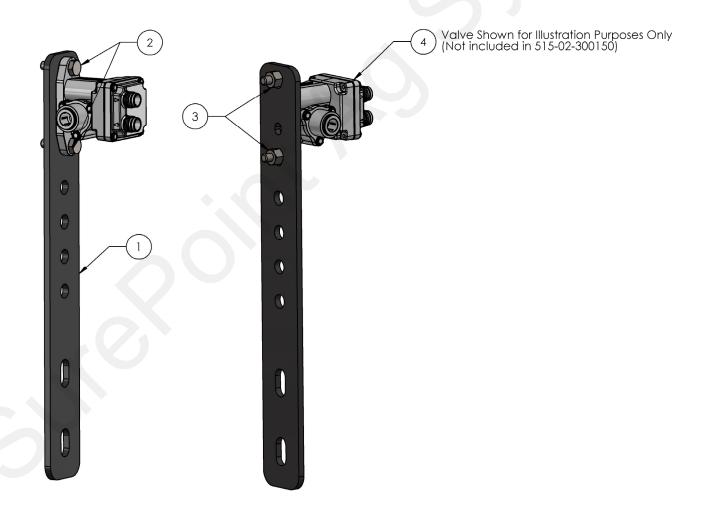


## Mounting Bracket Parts List

Kit Number: 515-02-300150

Kit Description: Zip Valve Bracket w/ Hardware

ITEM NO.	PART NUMBER	DESCRIPTION	Default/ QTY.
1	400-3182Y1	KZ & Hypro 3/8" Zip Valve Mount Bracket (Fits 3" to 7" Bar Sizes)	1
2	300-040100-SS	1/4" x 1" HCS SS	2
3	321-04	1/4" Nylock Nut	2
4		HOLD Zip Valve 1/4" Nylon, 2-way, stainless steel ball, 3/8" dual oring push to connect connections	1

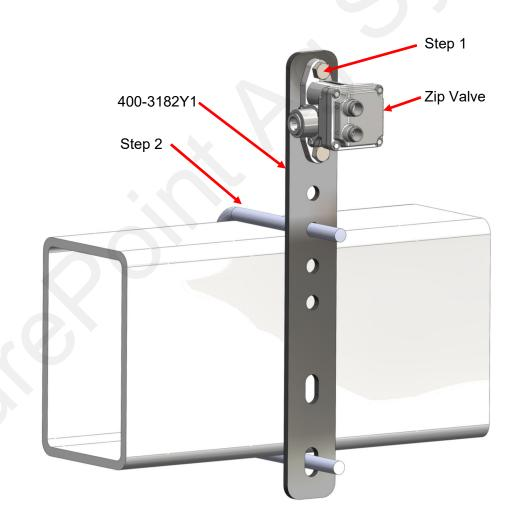


Revised: 5/26/2022



## Step by Step Instructions

- 1. Fasten Zip Valve to Bracket (400-3182Y1) with the Included 1/4"X1" Bolts and Nylock Nuts.
- 2. Fasten Bracket to Desired Tool Bar on Implement using the Included 3/8" U-bolt and Flange Nut. (Note: Bracket will Mount 4" to 7" Tool Bar Sizes)
- 3. A second Zip Valve can be mounted on the backside of the bracket using the same hardware.



Revised: 5/26/2022